
Easing the way to installing the next generation optical transmission platforms (SDH)



White paper

Robert Quarton Product Marketing Agilent Technologies



# Introduction

What are the pressing issues for success in today's telecommunications market? The ability to leverage and optimize existing network infrastructure is certainly one; the ability to rapidly deploy data services while protecting high-margin voice services is definitely essential; and the ability to economically transport mass amounts of traffic from the user to the core is undeniable.

Delivering these business fundamentals has led to the introduction of a new breed of SDH/SONET network platform: a platform that allows switching, aggregation and grooming of traffic within the same network element. However, installation of these platforms presents new test challenges. Indeed, a paradigm shift from traditional test methods is required to test these new platforms comprehensively and efficiently. So, what attributes should a test solution deliver? Quite simply, to simultaneously monitor the performance of all network traffic within a single test. Before examining the new test methodology though, let's look at what's driving network evolution.

# What is driving network evolution?

Service providers currently generate over eighty percent of their revenue (and an even higher percentage of net margins from TDM-based traffic) from predominately voice traffic. Around seventy percent of the traffic crossing the network in 2000, however, was packet-based, a statistic that now surprises few. With voice traffic expected to remain constant, the delta between the mix of voice and data traffic on the network is forecast to widen unceasingly as bandwidth-hungry applications continue to grow.

How do service providers protect their high-margin TDM services yet prepare for network growth (and evolution) as packet-based traffic continues to grow at an unprecedented rate? The answer, in principle, is simple: to make bandwidth both cheaper - that is, reduce the cost per bit - and more manageable. In other words, the key to future success is the ability to efficiently aggregate, groom and transport data traffic over the Metropolitan Area Network (MAN) and onto the core network where bandwidth is inexpensive and virtually unlimited.

To thrive in today's competitive multi-service market, service providers require:

- Cost-effective and efficient multi-service modular systems that do not disrupt existing network structures and revenue streams
- Integrated multi-service access for TDM and packet-based traffic. This includes the ability to aggregate and transport multiple services with bit-rate and protocol transparency over a common network architecture
- The ability to separate TDM traffic from packet-based traffic to satisfy Quality-of-Service requirements
- Seamless integration of the access, edge and core networks

Ever since the deployment of digital telecommunications, improved transport efficiency at lower cost has been the driving force behind the evolution of network architectures. Since the 1980s SDH/SONET has grown rapidly, becoming the de facto mechanism to efficiently transport large volumes of circuit-switched traffic over the core network. The success of SDH/SONET within the core ensured that it was adopted within the MAN, where it now dominates. But in a world of ever-increasing bandwidth usage within the core network, and higher-bandwidth applications originating from the user, pressure on the MAN is growing.

And the MAN has now become the traffic bottleneck. Salvation is a new breed of optical transport device that promises to break the bottleneck between the user and the network core. Moreover, these devices promise to bring core bandwidth and switching intelligence right to the network edge.

### Next generation aggregation platforms

These new devices are SDH and SONET-based platforms that aggregate lower bit-rate protocols to various higher bit-rate SDH/ SONET and/or DWDM signals. In addition, they provide switching and grooming of TDM and multiprotocol packet-based traffic. This "next generation" (NG) SDH and SONET equipment has already been successfully developed by network equipment manufacturers (NEMs) who see it as the key revenue segment of the SDH/SONET market.

According to recent industry reports, NG equipment captured four percent of the nearly \$20 billion SDH/SONET market in 2000. It is predicted that NG equipment will continue to capture market share from traditional SDH/SONET equipment to around forty percent of the nearly \$45 billion SDH/SONET market by 2005. NG platforms should create the necessary paradigm shift in metro switching as myriad possibilities emerge for the service provider. Not only do they provide a platform to support TDM services, but they also provide packet-mode services (such as Ethernet, IP and ATM) over high-speed optical line rates along with DWDM. What's more, they deliver this at much lower cost than a traditional SDH/SONET solution.

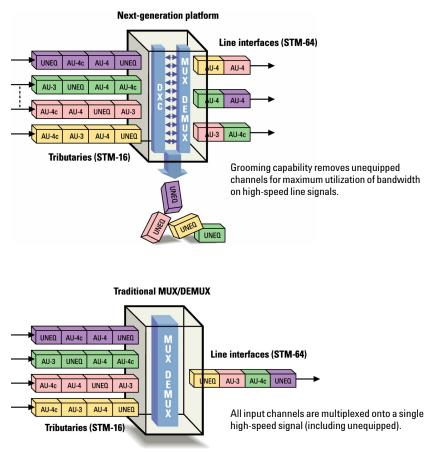


Figure 1: Network element evolution

NG platforms can be segmented into two distinct categories: those designed for the metro core, and those designed for the metro edge.

# Metro-edge NG platforms

The heterogeneous mix of traffic types, protocols, and multi-layerprocessing calls for advanced platform architecture in the metro edge. Metro-edge platforms focus primarily on aggregating, switching and grooming TDM and multiprotocol packet-based traffic. These platforms are often referred to as multi-service provisioning platforms (MSPPs). In brief, an MSPP is a data-aware SDH/SONET add-drop mux with grooming and multi-layer switching intelligence.

In addition, some of the more adventurous vendors are also integrating edge switching and routing functionality (with layer 2 switching and layer 3 routing) to further enhance the value delivered by these devices. By supporting many physical and logical interfaces, a single NG device will allow the service provider to integrate many existing devices in the edge network. These NG devices provide the ability to rapidly provision and manage new packet-based services, squeeze more out of existing network resources, and protect highmargin TDM traffic. In conclusion, they provide ideal solutions for aggregating heterogeneous multi-protocol traffic at the network edge, ensuring fully packed fiber for transport across the MAN.

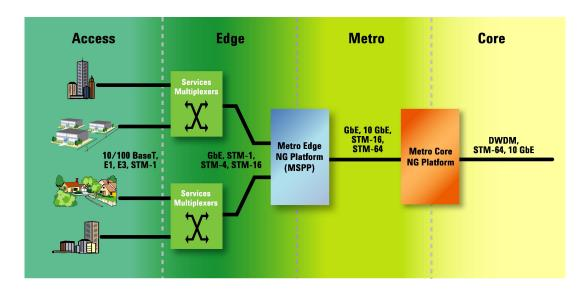


Figure 2: Deployment of NG platforms within the network

# Metro-core NG platforms

Interfacing to the core network, however, is the job of the metrocore platforms. Their primary task is to cost-effectively transport mass amounts of traffic onto the core network, while scaling to meet the unpredictable demands of the traffic streaming through the MAN. These platforms provide a scalable bridge between high bandwidth TDM and IP-based core networks and the mediumbandwidth metro edge where all of the aggregation and switching takes place. They typically come in two basic flavors: SDH/SONET, or DWDM. Generally, these switches focus less on intelligence and more on mass transport and scalability. They are also most effective and economical when they are fed pre-groomed input signals. This combined synergy of intelligent aggregation at the metro edge, plus efficient input traffic, ensures expensive switch ports are effectively utilized. And this provides the service provider with a streamlined switching solution that saves money, increases margins, and conserves bandwidth for other paying customers.

# All-channel testing technology

To ensure successful and efficient deployment of NG network elements, test methods now need to be rethought. This means a move away from port testing to path testing. That's because an NG platform switches data at the path level, decomposing the incoming signals and performing path-level processing (switching and grooming) prior to outputting the traffic. To efficiently test these network elements at the path level requires a test solution that has the capability to simultaneously monitor the performance of all the paths instantaneously.

As the nature of NG platforms is to aggregate the multi-protocol traffic, an STM-64 output signal, for example, could have a nonuniform payload structure containing a mix of AU-3 to AU-4-16c channels. For example, the signal could contain sixteen AU-4 channels and three AU-4-16c channels, totaling nineteen subrate signals. When a bit error ratio (BER) test is performed on the STM-64 signal, and errors are determined, the question is: which of the nineteen sub-rates is the source of the error? Traditionally, a technician using a conventional test solution would test each of the sub-rates sequentially, one by one, until the error signal was discovered.

Given that a single BER test itself may take hours, finding the error within nineteen signals could prove very costly in technician man-hours, network down time and, worse, customer dissatisfaction. Of course, as the volume and diversity of traffic expands, quick provisioning, fast commissioning and the need for service differentiation must be considered if the demands of the customers are to be satisfied.

A test solution needs the capability to simultaneously monitor all channels for error,

Line signal

that summaries channel status.

alarm and pointer activity while additionally providing decoded information on the type of traffic being carried within the optical signal. It should also be possible to quickly and efficiently determine the integrity of the network element without timeconsuming and complex test procedures. And better still, imagine that essential network performance information is presented both simply and clearly, helping technicians at every level solve network problems fast. Figure 3 shows how network performance is typically presented as a screen display.

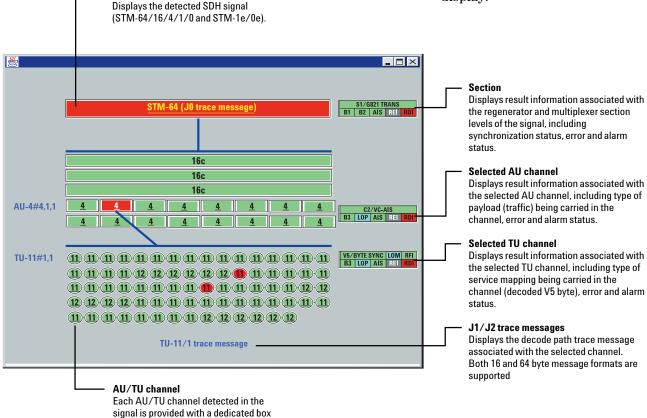


Figure 3: All-channel testing technology

In this example screen display a TU-structured AU-4 channel within the SDH line signal is carrying a fault. By viewing the full signal structure, it is possible to navigate to the fault using the supporting error and alarm information. The TU channel carrying a fault is clearly identified with information relating to the type of mapping being carried within the channel, along with error and alarm status.

# Conclusion

Although the evolution of telecommunications has enforced a new set of rules on service providers, those adopting the paradigm of NG intelligent switching will have distinct advantages: providing the ability to provision traffic faster at the metro edge, and providing scalable, flexible and efficient transport within the metro core. In short, this makes bandwidth both cheaper and more manageable. And with the addition of NG test equipment, comprehensive testing of these network devices has become a viable proposition.

#### Agilent Technologies' Test and Measurement Support, Services, and Assistance

Agilent Technologies aims to maximize the value you receive, while minimizing your risk and problems. We strive to ensure that you get the test and measurement capabilities you paid for and obtain the support you need. Our extensive support resources and services can help you choose the right Agilent products for your applications and apply them successfully. Every instrument and system we sell has a global warranty. Support is available for at least five years beyond the production life of the product. Two concepts underlie Agilent's overall support policy: "Our Promise" and "Your Advantage."

#### **Our Promise**

Our Promise means your Agilent test and measurement equipment will meet its advertised performance and functionality. When you are choosing new equipment, we will help you with product information, including realistic performance specifications and practical recommendations from experienced test engineers. When you use Agilent equipment, we can verify that it works properly, help with product operation, and provide basic measurement assistance for the use of specified capabilities, at no extra cost upon request. Many self-help tools are available.

#### Your Advantage

Your Advantage means that Agilent offers a wide range of additional expert test and measurement services, which you can purchase according to your unique technical and business needs. Solve problems efficiently and gain a competitive edge by contracting with us for calibration, extra-cost upgrades, out-of-warranty repairs, and on-site education and training, as well as design, system integration, project management, and other professional engineering services. Experienced Agilent engineers and technicians worldwide can help you maximize your productivity, optimize the return on investment of your Agilent instruments and systems, and obtain dependable measurement accuracy for the life of those products.

# By internet, phone, or fax, get assistance with all your test & measurement needs

Online assistance: www.agilent.com/find/assist Phone or Fax United States: (tel) 1 800 452 4844

#### Canada:

(tel) 1 877 894 4414 (fax) (905) 206 4120

Europe: (tel) (31 20) 547 2323 (fax) (31 20) 547 2390

#### Japan:

(tel) (81) 426 56 7832 (fax) (81) 426 56 7840

Latin America: (tel) (305) 267 4245 (fax) (305) 267 4286

Australia: (tel) 1 800 629 485 (fax) (61 3) 9272 0749

New Zealand: (tel) 0 800 738 378 (fax) 64 4 495 8950

Asia Pacific: (tel) (852) 3197 7777 (fax) (852) 2506 9284

Product specifications and descriptions in this document subject to change without notice.

Copyright ©2001 Agilent Technologies Printed in UK 16th August, 2001 5988-3822EN

