
Migrating system software from GPIB to LAN/LXI

Small changes can produce large performance improvements

Application Note 1465-25





In a typical test system, the instrumentation and controller are the most visible elements. However, for any system built from the ground up, the most costly element is often the time and effort required to create the software that controls the instruments, transfers data, analyzes results and provides a graphical interface. For this reason, the ability to reuse existing software can provide tremendous leverage—and cost savings—when it comes time to modify an existing system or create a new one with similar capabilities.

On the surface, changing system software to use LAN/LXI rather than GPIB for instrument input/output (I/O) may seem like a difficult or lengthy process. It may also seem unnecessary, given the GPIB ports built into many current-generation LXI instruments. Fortunately,

compatibility modes and development tools will simplify the transition from GPIB to LXI and help you migrate your system with only modest changes to its software. What's more, in most cases those small changes will improve overall system performance—and the speed gains can be dramatic for large-block transfers.

Migrating system software from GPIB to LAN/LXI is the sixth application note in a series designed to help you manage the shift to LXI from GPIB. Specifically, this note describes relative performance improvements and a migration path that enables those improvements. To compare the relative differences, we assembled an example test system, measured its performance with four different I/O methods, and compiled results that suggest the levels of performance you may see after moving from GPIB to LAN.

Table of contents

Connections and communication 2
The performance tests 3
Finding the performance ceiling 3
Comparing the results 4
Assessing the benefits 5
Transitioning to the future of test 6
Appendix: Minor software changes 7
Related literature 7



¹ This application note is a companion to AN 1465-22, Transitioning from GPIB to LXI.

Connections and communication

Seven sets of benchmarks were created using a test system that included a high-performance PC and two LXI-compliant measurement instruments, the Agilent 34411A digital multimeter and 34980A multifunction switch/measure unit. The host PC was configured with both a PCI GPIB card and a Gigabit Ethernet card. The system software, written in C#, performed transactional² operations to configure and control the instruments, and also transferred large blocks of data from the instruments to the PC.

During testing, the PC was connected to the instruments via either GPIB or LAN. Both instruments have built-in GPIB, LAN and USB ports; however, only the GPIB and LAN ports were used in the tests documented here. An I/O port utility program running on the PC was used to measure performance. This data was transferred to a spreadsheet for further analysis and comparison.

We started by first documenting system performance with GPIB and then comparing those results to three LAN-based connections:

- LAN to GPIB through an Agilent E5810A LAN/GPIB gateway (Figure 1).
- LAN-to-LAN with VXI-11 (CVW1), which emulates GPIB communication via LAN. (To ensure compatibility with GPIB-based programs, all GPIB-equipped Agilent Open instruments support VXI-11 via their LAN interface.)
- LAN-to-LAN with Sockets, which requires less overhead than VXI-11 for instrument communication via LAN.

In the latter two cases the system included a Gigabit Ethernet switch, which was used to connect the instruments to the PC's Gigabit LAN port (Figure 2).

The other variable in the comparison was the use of either direct I/O or driver-based I/O within the system software. Direct I/O was performed using Standard Commands for Programmable Instruments (SCPI) via VISA-COM. Driver-based communication used Interchangeable Virtual Instrument-Common Object Model (IVI-COM) drivers, which are required by the LXI Standard.

Figure 1. The test system configuration with the LAN/GPIB gateway

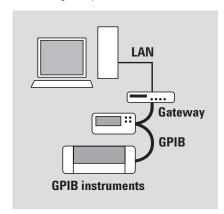
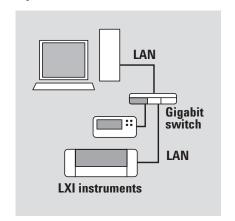


Figure 2. The test system configuration with the Gigabit Ethernet LAN switch



² Transactional measurements consist of multiple operations to achieve the desired operation. One or more of the following are typical transactional operations: Function/Range Change, Channel Open/Close, Trigger, and Reading Result from DMM.

The performance tests

For each interface we made four measurements, performing two tasks with two communication methods (Table 1). This was done to emulate the different types of programming commonly performed with instrumentation. To create a baseline for comparison, the measurements were first performed with the GPIB-to-GPIB connection: the GPIB card in the PC was connected to the two instruments and these were linked in a typical

Table 1. For each interface, we performed two tasks with each of two communication methods.

Communication	Task
Interface: SCPI	Transactional programming
	Data transfer, large blocks
Interface: IVI-COM	Transactional programming
	Data transfer, large blocks

GPIB daisy chain. The remaining tests were performed using the LAN port in the PC, the Gigabit Ethernet switch and the LAN port of each instrument.

Finding the performance ceiling


The most demanding test was the transfer of large data blocks. Using the I/O port utility, we were able to measure the read and write performance of each interface. As shown in Figure 3, all 4 hit a performance ceiling limited either by the interface or the processing power of the instrument.

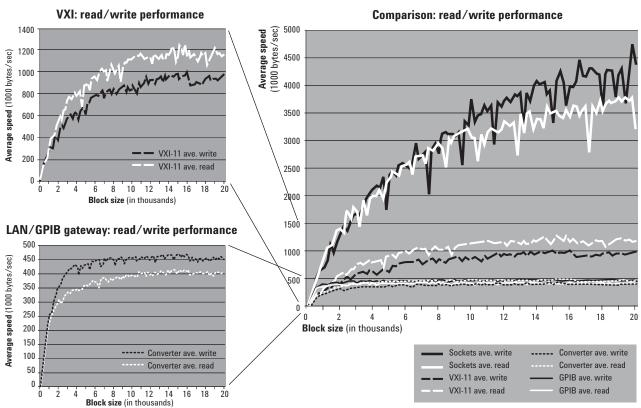
In summary form, here are the results for each interface:

• **GPIB PCI card**: This tried-and-true interface rapidly hit a ceiling of 450 KB/s for read and 400 KB/s for write.

- LAN/GPIB gateway: Although the roll-off was more gradual than with pure GPIB, the gateway also topped out at roughly 450 KB/s for read and 400 KB/s for write.
- LAN-LAN, VXI-11: For GPIB-style communication via LAN, performance gradually approached a ceiling of 1,100 KB/s for read and 900 KB/s for write.
- LAN-LAN, Sockets: With the greater efficiency of Sockets, speed topped out at roughly 4,200 KB/s for read and 3,500 KB/s for write.

When maximum performance is required, Sockets is clearly superior: in these tests its peak block-transfer speed was more than three times faster than VXI-11 and roughly nine times faster than GPIB.





Comparing the results

Depending on the configuration of any given system, the specific performance figures may be faster or slower than the values shown here. For example, you can improve large-block transfer speeds by increasing the TCP/IP window size (a Windows® registry parameter). However, increasing the window size will almost always slow the performance of transactional programming.

Because this was a comparison, our discussion focuses on relative performance rather than raw speed. In any system, the specific data values depend on buffer sizes and possible performance bottlenecks—I/O method, interface card, test instrument, host PC—throughout the I/O chain.

The absolute results of our tests are shown in Table 2. As a general summary, IVI-COM was comparable to SCPI for transactional programming but SCPI was always faster for block transfers. Comparing the four interfaces, Sockets was the fastest way to transfer large blocks of data from an instrument to the PC.

To provide a clear relative comparison we normalized the results using GPIB-to-GPIB with SCPI as the reference (Table 3). This makes it easy to see that any type of LAN-to-LAN connection, when compared to pure GPIB, offers similar performance in transactional programming and faster performance for block transfers.

Figure 4 (on page 5) illustrates Direct I/O using SCPI to give you an idea of which commands were used and how they were used in the benchmark. Transactional programming used the 34980A's switch modules and built-in DMM. The 34411A was configured to take 50,000 readings to illustrate waveform capture and block transfers.

Table 2. The results of the completed tests, showing absolute performance with the example system.

Interface	Communication	Task	Average Performance	
GPIB PCI card	SCPI	Transactional programming	0.2327 sec	
		Data transfer, large blocks	356,188 B/sec	
	IVI-COM	Transactional programming	0.2321 sec	
		Data transfer, large blocks	352,880 B/sec	
LAN/GPIB	SCPI	Transactional programming	0.2455 sec	
converter		Data transfer, large blocks	317,732 B/sec	
	IVI-COM	Transactional programming	0.2443 sec	
		Data transfer, large blocks	315,693 B/sec	
LAN-LAN,	SCPI	Transactional programming	0.2430 sec	
VXI-11		Data transfer, large blocks	440,176 B/sec	
	IVI-COM	Transactional programming	0.2457 sec	
		Data transfer, large blocks	435,247 B/sec	
LAN-LAN,	SCPI	Transactional programming	0.2397 sec	
Sockets		Data transfer, large blocks	1,154,921 B/sec	
	IVI-COM	Transactional programming	‡	
		Data transfer, large blocks	‡	

[‡] We were able to complete only the SCPI portion of the LAN-LAN/Sockets test due to a driver defect in the VISA I/O library. As soon as this issue is addressed we will rerun the tests and update this application note.

Table 3. Performance normalized to GPIB-to-GPIB with SCPI. Compared to GPIB, LAN-to-LAN offers similar performance for transactional programming and faster performance for transfers of large data blocks with either SCPI or IVI-COM.

Interface	Communication	Task	Normalized Performance	Comments
GPIB PCI card	SCPI	Transactional programming	1.000	Reference for normalization
		Data transfer, large blocks	1.000	Reference for normalization
	IVI-COM	Transactional programming	0.998	Similar performance
		Data transfer, large blocks	0.991	Similar performance
LAN/GPIB	SCPI	Transactional programming	1.055	Similar performance
converter IVI-CC		Data transfer, large blocks	0.892	Slower performance
	IVI-COM	Transactional programming	1.050	Similar performance
		Data transfer, large blocks	0.886	Slower performance
LAN-LAN,	SCPI	Transactional programming	1.044	Similar performance
VXI-11		Data transfer, large blocks	1.236	Faster performance
	IVI-COM	Transactional programming	1.056	Similar performance
		Data transfer, large blocks	1.222	Faster performance
LAN-LAN,	SCPI	Transactional programming	1.030	Similar performance
Sockets		Data transfer, large blocks	3.242	Faster performance
	IVI-COM	Transactional programming	‡	
		Data transfer, large blocks	‡	

We were able to complete only the SCPI portion of the LAN-LAN/Sockets test due to a driver defect in the VISA I/O library. As soon as this issue is addressed we will rerun the tests and update this application note.

Assessing the benefits

These results suggest that a transition from GPIB to LAN will typically provide a net gain in system performance. Building on a foundation of similar performance in transactional programming, overall performance would improve through the gains in block transfer speeds provided by a LAN-LAN connection that uses either VXI-11 or Sockets. From this, the results also suggest that a GPIB-based test program that uses numerous block transfers can accrue major benefits from a change to all-LAN communication. This will be especially true in systems that move large blocks of data between the host PC and devices such as spectrum analyzers, digitizers and arbitrary waveform generators.

Taking a wider view, the advantages in simplicity, cost reduction and distance that come with LAN-based communication further strengthen the case for LAN/LXI as the eventual successor to GPIB in test systems. During the transition from GPIB to LAN, devices such as the LAN/GPIB gateway will make it possible for various types of instrumentation to coexist in test systems for many years to come.

Figure 4. Direct I/O with SCPI used in Benchmark.

```
Switch.WriteLine("meas:volt:dc? 10, max, (@3001)");
reading = Switch.Read();
Switch.WriteLine("meas:volt:dc? 1, max, (@3002)");
reading = Switch.Read();
Switch.WriteLine("meas:curr:dc? .001, max, (@3041)");
reading = Switch.Read();
Switch.WriteLine("meas:res? 10000, max, (@3006)");
reading = Switch.Read();
Switch.WriteLine("meas:res? 100, max, (@3010)");
reading = Switch.Read();
// Set up 34411A DMM for 50,000 reading block transfer
DMM.WriteLine("conf:volt:dc 10;:form real,32");
DMM.WriteLine("form real,32");
DMM.WriteLine("volt:zero:auto once");
DMM.WriteLine("volt:aper 20e-6");
DMM.WriteLine("trig:sour imm;delay 0");
DMM.WriteLine("samp:count 50000;source imm;*opc?");
```

³ For more information, please see the LXI Consortium Web site at www.lxistandard.org.

Transitioning to the future of test

To help you fully realize the benefits of LAN-based I/O, we've adopted LXI as part of Agilent Open, a combination of proven standards and time-saving tools for test automation. The power of Agilent Open is in this underlying assumption: your test system architecture should give you choices. Its range of possibilities should fit your requirements, your preferences and your existing test assets—hardware, software and I/O (Figure 4). Agilent Open accelerates the creation of cost-effective measurement solutions and enables testing, your way.

Simplify system connectivity

Choose the I/O connection that fits your test requirements: most Agilent Open instruments are available with GPIB, LAN and USB ports. This flexibility lets you select the interface that works best with your system now—and switch to another one in the future. We also make it easy to incorporate GPIB instruments into LAN- and USB-based systems by offering a variety of interface gateways and converters.

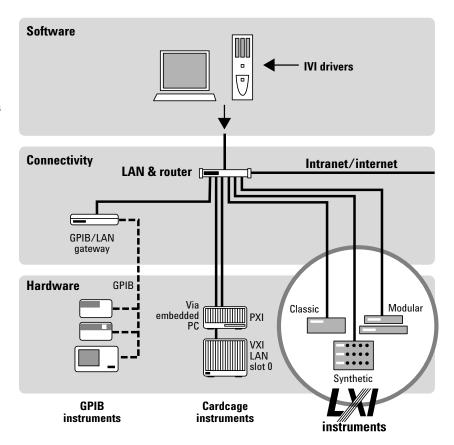
Create versatile measurement solutions

Selecting an Agilent Open instrument for your test system is an easy choice because it's designed for faster throughput as well as easy integration into your test software and your system rack. Whether you choose traditional, modular or buildingblock instruments, you can connect them guickly and correctly with our IO Libraries Suite. In minutes, its **Agilent Connection Expert installs** automatically, configures the interfaces, discovers connected instruments from hundreds of manufacturers, and verifies communication. What's more, the Web server built into all LXIcompliant instruments provides a convenient way to configure and troubleshoot your system.

Achieve efficient development

You shouldn't have to spend time struggling with an unfamiliar programming language just to set up a test. Agilent Open lets you work in the test-software development environment you already know. The key is open software tools such as standard instrument drivers and links to Microsoft Excel or popular programming languages such as Visual Basic, C, Agilent VEE Pro, MATLAB, LabVIEW, Visual Basic.NET, Visual C++, Visual C# and others. Work where you prefer-and focus on your product, not the code you need to test it.

Through the combined capabilities of Agilent Open and LXI, Agilent can help you and your team open the door to simplified system creation—and enable testing, your way.



Appendix: Minor software changes

In all three LAN-based cases, successful communication with the instruments required only minor changes to the address identifier declarations at the top of the test program. For example, the LAN/ GPIB gateway required only a simple change in the GPIB interface designator, from 0 to 2 in this case (Tables 4 and 5). The VXI-11 and Sockets cases required a change to TCP/IP-based addressing, which pointed to the unique IP address and port number of each instrument. The details are presented in Tables 4 and 5.

Table 4. Example VISA identifier changes (with SCPI) for the 34411A and 34980A

GPIB	DirectIO DMM = new DirectIO("GPIB0::22::INSTR"); DirectIO Switch = new DirectIO("GPIB0::9::INSTR");
LAN/GPIB gateway	DirectIO DMM = new DirectIO("GPIB2::22::INSTR"); DirectIO Switch = new DirectIO("GPIB2::9::INSTR");
VXI-11 via LAN	DirectIO DMM = new DirectIO("TCPIP0::169.254.4.10::inst0::INSTR"); DirectIO Switch = new DirectIO("TCPIP0::169.254.9.80::inst0::INSTR");
Sockets via LAN	DirectIO DMM = new DirectIO("TCPIP0::169.254.4.10::5025::SOCKET"); DirectIO Switch = new DirectIO("TCPIP0::169.254.9.80::5025::SOCKET");

Table 5. Example IVI-COM identifier changes for the 34411A and 34980A

GPIB	IVIDMM.Initialize("GPIB0::22::INSTR", true, true, String.Empty); IVISwitch.Initialize("GPIB0::9::INSTR", true, true, String.Empty);
LAN/GPIB gateway	IVIDMM.Initialize("GPIB2::22::INSTR", true, true, String.Empty); IVISwitch.Initialize("GPIB2::9::INSTR", true, true, String.Empty);
LAN-LAN with VXI-11	IVIDMM.Initialize("TCPIP0::169.254.4.10::inst0::INSTR", true, true, String.Empty); IVISwitch.Initialize("TCPIP0::169.254.9.80::inst0::INSTR", true, true, String.Empty);
LAN-LAN with Sockets	IVIDMM.Initialize("TCPIP0::169.254.4.10::5025::SOCKET", true, true, String.Empty); IVISwitch.Initialize("TCPIP0::169.254.9.80::5025::SOCKET", true, true, String.Empty);

Related literature

The 1465 series of application notes provides a wealth of information about the creation of test systems, the successful use of LAN, WLAN and USB in those systems, and the optimization and enhancement of RF/microwave test systems. All of the individual notes listed below are also available in a compilation:

Test-System Development Guide:
 A Comprehensive Handbook for Test Engineers
 (pub no. 5989-5367EN)
 http://cp.literature.agilent.com/
 litweb/pdf/5989-5367EN.pdf

Test System Development

- Test System Development Guide: Application Notes 1465-1 through 1465-8 (pub no. 5989-2178EN) http://cp.literature.agilent.com/ litweb/pdf/5989-2178EN.pdf
- Using LAN in Test Systems: The Basics
 AN 1465-9 (pub no. 5989-1412EN)
 http://cp.literature.agilent.com/
 litweb/pdf/5989-1412EN.pdf
- Using LAN in Test Systems: Network Configuration
 AN 1465-10 (pub no. 5989-1413EN)
 http://cp.literature.agilent.com/ litweb/pdf/5989-1413EN.pdf
- Using LAN in Test Systems: PC Configuration AN 1465-11 (pub no. 5989-1415EN) http://cp.literature.agilent.com/ litweb/pdf/5989-1415EN.pdf

- Using USB in the Test and Measurement Environment
 AN 1465-12 (pub no. 5989-1417EN)
 http://cp.literature.agilent.com/ litweb/pdf/5989-1417EN.pdf
- Using SCPI and Direct I/O vs. Drivers AN 1465-13 (pub no. 5989-1414EN) http://cp.literature.agilent.com/ litweb/pdf/5989-1414EN.pdf
- Using LAN in Test Systems: Applications AN 1465-14 (pub no. 5989-1416EN) http://cp.literature.agilent.com/ litweb/pdf/5989-1416EN.pdf
- Using LAN in Test Systems: Setting Up System I/O AN 1465-15 (pub no. 5989-2409) http://cp.literature.agilent.com/ litweb/pdf/5989-2409EN.pdf
- Next-Generation Test Systems: Advancing the Vision with LXI
 AN 1465-16 (pub no. 5989-2802)
 http://cp.literature.agilent.com/ litweb/pdf/5989-2802EN.pdf

RF and Microwave Test Systems

- Optimizing the Elements of an RF/Microwave Test System
 AN 1465-17 (pub no. 5989-3321)
 http://cp.literature.agilent.com/
 litweb/pdf/5989-3321EN.pdf
- 6 Hints for Enhancing Measurement Integrity in RF/Microwave Test Systems
 AN 1465-18 (pub no. 5989-3322)
 http://cp.literature.agilent.com/ litweb/pdf/5989-3322EN.pdf

 Calibrating Signal Paths in RF/Microwave Test Systems
 AN 1465-19 (pub no. 5989-3323)
 http://cp.literature.agilent.com/ litweb/pdf/5989-3323EN.pdf

LAN eXtensions for Instrumentation (LXI)

- LXI: Going Beyond GPIB, PXI and VXI AN 1465-20 (pub no. 5989-4371) http://cp.literature.agilent.com/ litweb/pdf/5989-4371EN.pdf
- 10 Good Reasons to Switch to LXI AN 1465-21 (pub no. 5989-4372) http://cp.literature.agilent.com/ litweb/pdf/5989-4372EN.pdf
- Transitioning from GPIB to LXI
 AN 1465-22 (pub no. 5989-4373)
 http://cp.literature.agilent.com/
 litweb/pdf/5989-4373EN.pdf
- Creating hybrid systems with PXI, VXI and LXI AN 1465-23 (pub no. 5989-4374)
 http://cp.literature.agilent.com/ litweb/pdf/5989-4374EN.pdf
- Using Synthetic Instruments in Your Test System AN 1465-24 (pub no. 5989-4375) http://cp.literature.agilent.com/ litweb/pdf/5989-4375EN.pdf

Agilent Email Updates

www.agilent.com/find/emailupdates

Get the latest information on the products and applications you select.



www.agilent.com/find/quick

Quickly choose and use your test equipment solutions with confidence.

Agilent Open

www.agilent.com/find/open

Agilent Open simplifies the process of connecting and programming test systems to help engineers design, validate and manufacture electronic products. Agilent offers open connectivity for a broad range of system-ready instruments, open industry software, PC-standard I/O and global support, which are combined to more easily integrate test system development.

Agilent Open Connectivity

Agilent Open is proven standards and timesaving tools for test automation. By giving you greater flexibility, it accelerates the creation of cost-effective measurement solutions. With Agilent Open, your team has more time to focus on what matters most—the performance, reliability and delivery of your product.

MATLAB is a U.S. registered trademark of The Math Works, Inc.

Microsoft and Windows are U.S. registered trademarks of Microsoft Corporation.

Remove all doubt

Our repair and calibration services will get your equipment back to you, performing like new, when promised. You will get full value out of your Agilent equipment throughout its lifetime. Your equipment will be serviced by Agilent-trained technicians using the latest factory calibration procedures, automated repair diagnostics and genuine parts. You will always have the utmost confidence in your measurements.

Agilent offers a wide range of additional expert test and measurement services for your equipment, including initial start-up assistance onsite education and training, as well as design, system integration, and project management.

For more information on repair and calibration services, go to

www.agilent.com/find/remove all doubt

www.agilent.com

For more information on Agilent Technologies' products, applications or services, please contact your local Agilent office. The complete list is available at:

www.agilent.com/find/contactus

Phone or Fax

United States:

(tel) 800 829 4444 (fax) 800 829 4433

Canada:

(tel) 877 894 4414 (fax) 800 746 4866

China:

(tel) 800 810 0189 (fax) 800 820 2816

Europe:

(tel) 31 20 547 2111

Japan:

(tel) (81) 426 56 7832 (fax) (81) 426 56 7840

Korea:

(tel) (080) 769 0800 (fax) (080) 769 0900

Latin America:

(tel) (305) 269 7500

Taiwan:

(tel) 0800 047 866 (fax) 0800 286 331

Other Asia Pacific Countries:

(tel) (65) 6375 8100 (fax) (65) 6755 0042 Email: tm_ap@agilent.com Revised: 09/14/06

Product specifications and descriptions in this document subject to change without notice.

© Agilent Technologies, Inc. 2007 Printed in USA, February 2, 2007 5989-4376EN

