

# Characteristic Impedance Measurement of PC Board Circuit Patterns

- HP 4194A Application Information -




Figure 1

#### INTRODUCTION

This article describes how use the HP 4194A to measure the characteristic impedance of PC board circuit patterns. information will be useful for PC board manufacturer (microprocessor, ECL, and impedance sensitive circuits), board users. PC manufacturers of board materials to improve quality of PC boards.

#### **PROBLEM**

Until 4 or 5 years ago, characteristic impedance of PC board circuit patterns was not generally evaluated. Now, due increased circuit complexity, density and speed, boards multilayer PC commonly used. manufacturing tolerances and variations in materials (dielectric constant, insulation resistance, will cause the characteristic impedance of circuit patterns to vary from design values. If the characteristic impedance is different from designed value, and impedance miss-match will occur and the characteristics of circuit are changed.

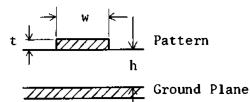
### MEASUREMENT REQUIREMENTS -TRANSMISSION CHARACTERISTICS EVALUATION

There are several methods used transmission measure characteristics but there is not an established measurement method for PC board patterns. The Time-Domain Reflectometer method could be used but this is not an easy method. method that we present uses the 4194A Impedance/Gain-Phase Analyzer. Using the HP 4194A is the easiest method obtaining characteristic impedance information and for comparing this measurement data ideal characteristic impedance value given by the following equation.

Zo = 
$$\frac{87}{\sqrt{\text{Er} + 1.41}}$$
 ln  $\frac{5.98\text{h}}{0.87\text{w} + \text{t}}$ 

Er: Relative Dielectric Constant

(Epoxy Glass: 4.8 - 5.0)



The characteristic impedance is determined using the open-short method, the same as is used for cables. Figure 1 shows the measurement setup. Characteristic impedance is calculated from the following equations.

 $\theta = 1/2 (\theta \text{open} + \theta \text{short})$ 

|2 open|- θopen: Measured valued

from open measurement

|Zshort| - Oshort: Measured values

from short measure-

ment

## SOLUTIONS OFFERED BY THE HP 4194A

- \* High accuracy impedance measurement at frequencies up to 40MHz with the HP 4194A alone, and up to 100MHz when using the HP 41941A/B impedance probe.
- \* Quick analysis using the HP 4194A's calculation function and color display.
- ... Evaluation of characteristic impedance requires calculation. The 4194A can perform these

calculations and can then display the results.

\* Automatic Evaluation
... The HP 4194A's ASP (Auto
Sequence Program) internal
programming language can be
used to automate evaluation,
from compensating to displaying
the measured and ideal value of

from compensating to displaying the measured and ideal value of characteristic impedance. (Figure 2,3)

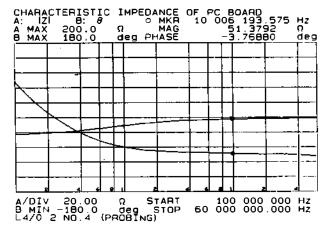


Figure 2

```
10 RST
20 FNC3:SWT2:ITM2;NDA=4
30 CMT"COMPENSATION"
40 DISP "0 S!"
50 BEEP
60 PAUSE
70 CALY
80 DISP "0 !"
90 BEEP
100 PAUSE
110 CALZ
120 DISP "STD!"
130 BEEP
140 PAUSE
150 CALSTD
160 CALI;ITM2;NOA=1
170 CMT"CHARACTERISTIC IMPEDANCE OF PC BOARD"
180 START=100 KHZ;STOP=60 MHZ:DPA1;DPB1
190 AMAX=100M
200 DISP "LINE OPEN"
210 BEEP
220 PAUSE
230 SHTRG
240 E=A:F=B:AMAX=100
250 DISP "LINE SHORT"
260 BEEP
270 PAUSE
280 SHTRG
290 G=A:H=B
300 A=SQR(E*G);B=(F+H)/2;AUTOA:MKR=10M
```

Figure 3

For more information, call your local HP sales office listed in the relephone directory white pages. Ask for the Electronic Instruments Department, Or write to Hewlett-Packard: U.S.A. P.O. Box 10301, Palo Alto, CA 94303-0890. Europe: P.O. Box 999, 1180 AZ Amsterveen, The Netherlands. Canada, 6877 Goreway Drive, Mississauga, L4V 1M8, Ontano, Japan, Yokogawa-Hewlett-Packard Ltd., 3-29-21. Takaido-Higashi, Suginami-ku, Tokyo 168. Elsewhere in the world, write to Hewlett-Packard Intercontinental, 3495 Deer Creek Road, Palo Alto, CA 94304.

310 END