E5062A-07

S E R V I C E N O T E

Supersedes: NONE

"E5062A ENA Series Network Analyzer, 300 kHz to 3 GHz"

Serial Numbers: "MY44100001 to MY44205754"

"To strengthen the front USB receptacle, add USB receptacle retention plate"

Parts Required:

P/NDescriptionQty.E5062-04003Cover USB Small1

ADMINISTRATIVE INFORMATION

SERVICE NOTE CLASSIFICATION:		
MODIFICATION AVAILABLE		
ACTION CATEGORY::	AGREEABLE TIME	[[]] PERFORMANCE ENHANCEMENT X SERVICE / RELIABILITY ENHANCEMENT
LOCATION CATEGORY:	[[]] CUSTOMER INSTALLABLE [[]] ON-SITE X SERVICE CENTER [[]] CHANNEL PARTNERS	AVAILABILITY: Until End Of Support
AUTHOR: jm		PRODUCT LINE: WN
ADDITIONAL INFORMATION:		

© AGILENT TECHNOLOGIES, INC. 2009 PRINTED IN U.S.A.



October 30, 2009

Rev. 16

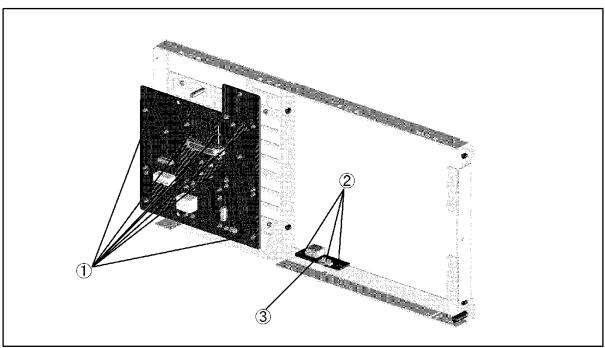
Page 2 of 3 E5062A-07

Situation:

In case the front USB receptacle (E5062-66532) becomes loose, add USB receptacle retention plate (E5062-04003) to strengthen the front USB receptacle.

Solution/Action:

Figure 5-18 Front Assembly (Front Keyboard / USB)

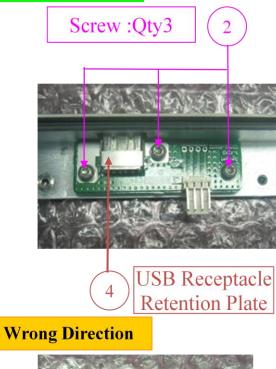



- e5061ase021
- 1. Remove three pieces of screws. (See Reference Designator #2 of Figure 5-18)
- 2. Add USB receptacle retention plate.
- 3. Add the removed screws (See Reference Designator #2 of Figure 5-18) with 9 in-lb torque driver/T10 bit

Note: Pay attention to the direction of the USB receptacle retention plate.

Page 3 of 3 E5062A-07

Correct Direction





End Of Document -