M9037A-08

# Modification Recommended Service Note

Supersedes: NONE

## M9037A PXIe High Performance Embedded Controller

Serial Number: TW57240011-TW57240519

Manufacturing ID Number: 1C57240101-1C57240600

"Test Mode" Watermark is Displayed on Desktop

Parts Required:

P/N Description Qty.

NONE

#### ADMINISTRATIVE INFORMATION

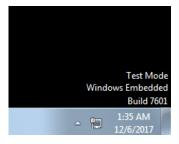
ACTION CATEGORY:	X ON SPECIFIED FAILURE [[]] AGREEABLE TIME	STANDARDS LABOR: 0.5 Hours
LOCATION CATEGORY:	X CUSTOMER INSTALLABLE [[]] ON-SITE (active On-site contract required) X SERVICE CENTER [[]] CHANNEL PARTNERS	SERVICE: [[]] RETURN USED [[]] RETURN INVENTORY: [[]] SCRAP X SEE TEXT PARTS: [[]] SCRAP X SEE TEXT
AVAILABILITY	: PRODUCT'S SUPPORT LIFE	NO CHARGE AVAILABLE UNTIL: February 1, 2019
	[[]] Calibration Required  X Calibration NOT Required	PRODUCT LINE: BL AUTHOR: TP

ADDITIONAL INFORMATION:



#### Situation:

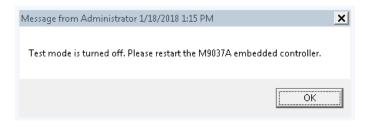
At boot up into Windows, the embedded controllers with affected serial numbers and manufacturing ID numbers listed above show "Test Mode" watermark at the lower right corner of the desktop. See picture below for example.




#### Solution/Action:

Please follow the steps below to turn off this watermark.

- 1. Save and close all your application programs.
- 2. Download and unzip the <u>TurnOffTestMode.zip</u> file to your embedded controller hard drive.
- 3. As Administrator, navigate to where you unzipped the file and run the TurnOffTestMode.bat file.
- 4. Follow the prompt when instructed to restart the M9037A embedded controller.



5. At the Windows screen after restart, observe that the "Test Mode" watermark is no longer displayed.



### Revision History:

Date	Service Note Revisio	Author	Reason for Change
22 Jan 2018	01	TP	As Published